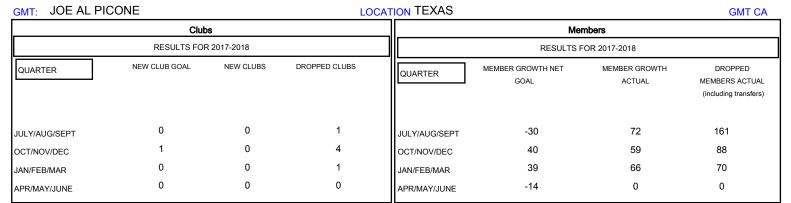
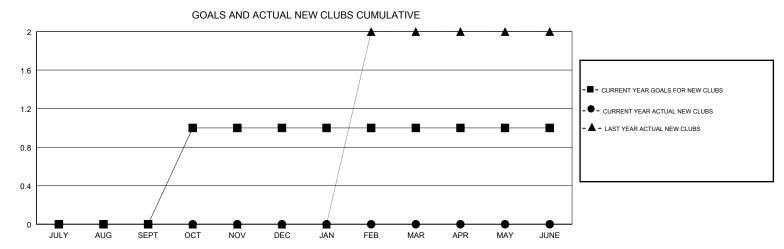


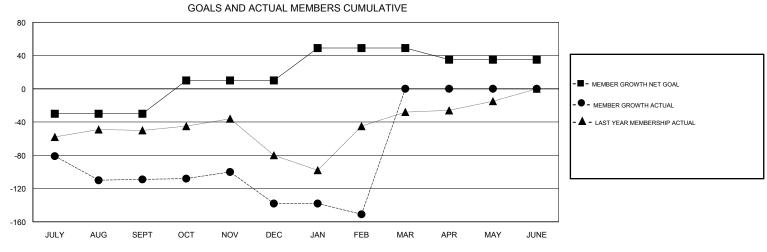
MONTHLY MEMBERSHIP PROGRESS REPORT

District 2 X1

Results as of: 02/28/2018







DROPPED CLUBS: 6		38 CLUBS OF 62 ADDED 1 OR MORE NEW MEMBERS	GENDER DISTRIBUTION MALE 1,161 (67.19%) FEMALE 567 (32.81%)		
DROPPED MEMBERS			Women Percentage Fiscal	Year Goal: 40%	
DECEASED	14	CLICK HERE FOR CUMULATIVE MEMBERSHIP DATA	TOTAL FAMILY UNIT MEMBERS		291
CLUB CANCELLED	18		FAMILY MEMBERS PAYING HALF		454
OTHER	287				151
TOTAL	319				